

### ADD\_ON VERTICAL

PRODUCT AD\_R#168036 9010 R12

AD\_R#168036 Article code found in the prices table on the side

9010 RAL 9010 Glossy White colour code

R12 Connection code that defines the type of union for copper pipes or multi-layer pipes found herein at page 276

### ADD\_ON HORIZONTAL

PRODUCT AD RO#168036 9010 R12

AD\_RO#168036 Article code found in the prices table on the side

9010 RAL 9010 Glossy White colour code

Connection code that defines the type of union for copper pipes or multi-layer pipes found herein at page 276

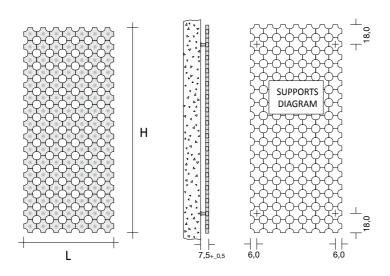
R12 ACCESSORIES


GVR\_AD#19010 Remote Valve Assembly for ADD\_ON RAL 9010 Glossy white

#### ADD\_ON VERTICAL

# POSITION OF CONNECTORS

The connection of the radiator to the system is with the Remote Valve Assembly (GVR), and the Interaxis (Pipe centre) of the connectors on the radiator is found in the diagram here below.





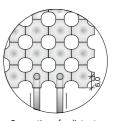
dsx = the distance between the left side of the radiator and the centre of the first connector can change according to the width of the radiator, see table here below

 dsx = 6 cm
 for L.24 cm

 dsx = 18 cm
 for L.36 and 48 cm

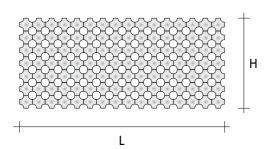
 dsx = 30 cm
 for L.60 and 72 cm

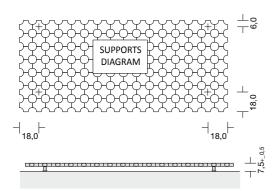
 dsx = 42 cm
 for L.84 and 96 cm



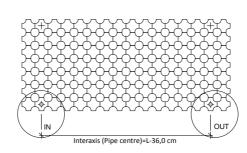
Connection of radiator to the Remote Valve Assembly (GVR)

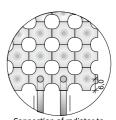
## ADD\_ON HORIZONTAL





#### POSITION OF CONNECTORS





Connection of radiator to the Remote Valve Assembly (GVR)

The ADD\_ON model is connected to the heating system with remote connection GVR\_AD (Remote Valve Assembly for ADD\_ON) supplied as an accessory.

# ADD\_ON REGULAR

Price per radiator with White RAL 9010 finish and standard connectors - VAT and transport charges excluded



### VERTICAL

Height	yht 120			144	ļ		168	}		192	2		216	ò		240			
Code	Width (cm)	Watts ΔT 50°C	Watts ∆T 30°C	Price (€)	Watts ∆T 50°C	Watts ∆T 30°C	Price (€)	Watts ∆T 50°C	Watts ΔT 30°C	Price (€)									
AD_R#	24,0	273	143		329	175		386	209		443	238		501	272		559	307	
	36,0	410	214		494	263		579	313		665	357		752	408		839	460	
	48,0	534	279		644	342		754	408		866	465		979	531		1093	600	
	60,0	651	341		785	417		920	497		1057	567		1195	649		1334	732	
	72,0	762	399		919	489		1077	582		1237	664		1399	759		1562	857	
	84,0	866	453		1045	556		1225	662		1407	755		1591	864		1777	975	
	96,0	964	504		1163	618		1364	737		1567	841		1772	962		1979	1086	

### HORIZONTAL

Width	Width		120	)		144	ļ		168	3		192	2		216	<b>.</b>		240	
Code	Height (cm)	Watts ΔT 50°C	Watts ΔT 30°C	Price (€)	Watts ΔT 50°C	Watts ΔT 30°C	Price (€)	Watts ∆T 50°C	Watts ΔT 30°C	Price (€)	Watts ∆T 50°C	Watts ΔT 30°C	Price (€)	Watts ΔT 50°C	Watts ΔT 30°C	Price (€)	Watts ∆T 50°C	Watts ΔT 30°C	Price (€)
AD_RO#	24,0	273	143		329	175		386	209		443	230		501	272		559	307	
	36,0	410	214		494	263		579	313		665	357		752	408		839	460	
	48,0	534	279		644	342		754	408		866	465		979	531		1093	600	
	60,0	651	341		785	417		920	497		1057	567		1195	649		1334	732	
	72,0	762	399		919	489		1077	582		1237	664		1399	759		1562	857	
	84,0	866	453		1045	556		1225	662		1407	755		1591	864		1777	975	
	96,0	964	504		1163	618		1364	737		1567	841		1772	962		1979	1086	

### **COLOURS**

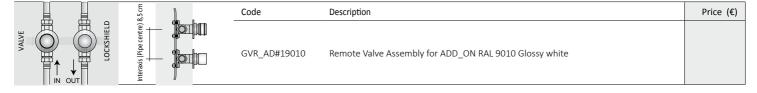
The ADD\_ON model in all its versions is supplied with the colour Pure White (code 9010) and also in all the other colours found in the Tubes Colour Chart without any price variation. NO GRCR.

## **PACKING**

The cardboard packing box is included in the price of sale of the products, and it contains the complete wall fixing kit.

## REMOTE VALVE ASSEMBLY SPECIFIC FOR ADD\_ON (GVR\_AD)

The GVR\_AD includes the remote valve assembly and lockshield, customized for the ADD\_ON model, which can be installed at a max distance of 6 m from the radiator.



# ADD\_ON INTRAMURO VERTICAL

Radiator composed of 12x24 cm aluminium modules



#### **ORDER EXAMPLE**

The ADD\_ON INTRAMURO model is composed of two items, AD\_RI#, ADD\_ON INTRAMURO, plus INTRA\_AD#, i.e. the indispensable part for wall recessing. To correctly order this model follow the example specified below:

PRODUCT AD\_RI#144036 9010 RECESSED PART INTRA\_AD#144036

AD\_RI# Article code found in the prices table here below INTRA\_AD# Recessed part Code found in the price chart here below

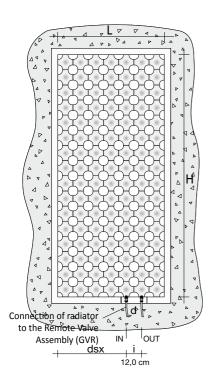
144Required height144Corresponding ADD\_ON height036Required width036Corresponding ADD\_ON Width

9010 RAL 9010 Glossy White colour code

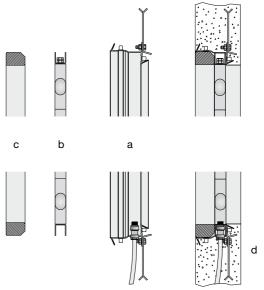
**ACCESSORIES** 

GVR\_AD#19010 Remote Valve Assembly for ADD\_ON RAL 9010 Glossy white

#### Front view



### LONGITUDINAL SECTIONS



- a Counter-frame, to be wall recessed, supplied with the inter wall ADD ON
- b Frame installed on ADD\_ON for installation on counterframe
- c Fixing frame in RAW MDF to be painted or plastered
- $\boldsymbol{d}$  Space for the water connection to the heating system

### POSITION OF CONNECTORS

The connection of the radiator to the system is with the Remote Valve Assembly (GVR), and the Interaxis (Pipe centre) of the connectors on the radiator is found in the diagram here below.

dsx = the distance between the left side of the radiator and the centre of the first connector can change according to the width of the radiator, see table here below

 dsx = 6 cm
 for L.24 cm

 dsx = 18 cm
 for L.36 and 48 cm

 dsx = 30 cm
 for L.60 and 72 cm

 dsx = 42 cm
 for L.84 and 96 cm

### Assembling notes for ADD\_ON INTRAMURO

- 1 Install the counterframe (a) in the unplastered wall carefully following the assembly instructions found in the packaging
- $\boldsymbol{2}$  Procedure for connection to the heating system (d)
- 3 Install the ADD\_ON complete with frame (b) in the counterframe (a)
- 4 Connect ADD\_ON to the heating system as is arranged (d)
- 5 Install the MDF © frame that covers and fixes the ADD\_ON INTRAMURO
- **6** Paint or plaster the MDF © frame with the same finish as the wall

# ADD\_ON INTRAMURO VERTICAL

Radiator composed of 12x24 cm aluminium modules



## ADD\_ON INTRAMURO VERTICAL

Height	ight 120			144			168			192			216	1		240			
Code	Width (cm)	Watts ΔT 50°C	Watts ΔT 30°C	Price (€)	Watts ∆T 50°C	Watts ∆T 30°C	Price (€)	Watts ∆T 50°C	Watts ΔT 30°C	Price (€)	Watts ΔT 50°C	Watts ∆T 30°C	Price (€)	Watts ∆T 50°C	Watts ΔT 30°C	Price (€)	Watts ∆T 50°C	Watts ΔT 30°C	Price (€)
AD_RI#	36,0	410	214		494	263		579	313		665	357		752	408		839	460	
	48,0	534	279		644	342		754	408		866	465		979	531		1093	600	
	60,0	651	341		785	417		920	497		1057	567		1195	649		1334	732	
	72,0	762	399		919	489		1077	582		1237	664		1399	759		1562	857	
	84,0	866	453		1045	556		1225	662		1407	755		1591	864		1777	975	
	96,0	964	504		1163	618		1364	737		1567	841		1772	962		1979	1086	

## Corresponding RECESSED PART

Height		120	144	168	192	216	240
Code	Width (cm)	Price (€)	Price (€)	Price (€)	Price (€)	Price (€)	Price (€)
INTRA_AD#	36,0						
	48,0						
	60,0						
	72,0						
	84,0						
	96,0						

# REMOTE VALVE ASSEMBLY SPECIFIC FOR ADD\_ON (GVR\_AD)

The GVR\_AD includes the remote valve assembly and lockshield, customized for the ADD\_ON model, which can be installed at a max distance of 6 m from the radiator.

	8,5 cm	Code	Description	Price (€)
VALVE  Z  Z  Q  C  C  C  C  C  C  C  C  C  C  C  C	Interaxis (Pipe centre) 8	GVR_AD#19010	Remote Valve Assembly for ADD_ON RAL 9010 Glossy white	

# ADD\_ON INTRAMURO HORIZONTAL

Radiator composed of 12x24 cm aluminium modules



#### **ORDER EXAMPLE**

The ADD\_ON INTRAMURO model is composed of two items, AD\_ROI#, ADD\_ON INTRAMURO, plus INTRA\_AD#, i.e. the indispensable part for wall recessing. To correctly order this model follow the example specified below:

PRODUCT AD\_ROI#144036 9010

AD\_ROI# Article code found in the prices table here below

Required width Required height

9010 RAL 9010 Glossy White colour code

**ACCESSORIES** 

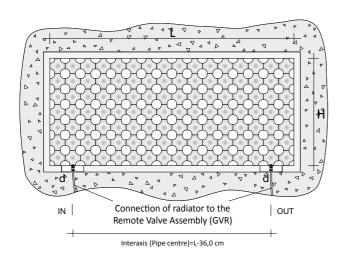
GVR\_AD#19010 Remote Valve Assembly for ADD\_ON RAL 9010 Glossy white

RECESSED PART INTRA\_ADO

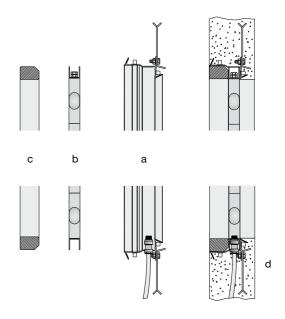
INTRA\_ADO# Recessed part Code found in the price chart here below

144 Corresponding ADD\_ON Width 036 Corresponding ADD\_ON height

#### Front view



### LONGITUDINAL SECTIONS



- a Counter-frame, to be wall recessed, supplied with the inter wall ADD\_ON
- b Frame installed on ADD\_ON for installation on counterframe
- c Fixing frame in RAW MDF to be painted or plastered
- $\boldsymbol{d}$  Space for the water connection to the heating system

# Assembling notes for ADD\_ON INTRAMURO

- 1 Install the counterframe (a) in the unplastered wall carefully following the assembly instructions found in the packaging
- 2 Procedure for connection to the heating system (d)
- 3 Install the ADD\_ON complete with frame (b) in the counterframe (a)
- 4 Connect ADD\_ON to the heating system as is arranged (d)
- 5 Install the MDF  $\hbox{@}$  frame that covers and fixes the ADD\_ON INTRAMURO
- **6** Paint or plaster the MDF © frame with the same finish as the wall

# ADD\_ON INTRAMURO HORIZONTAL

Radiator composed of 12x24 cm aluminium modules



## ADD\_ON INTRAMURO HORIZONTAL

Width			120			144	ļ		168			192	2		216	)		240	)
Code	Height (cm)	Watts ΔT 50°C	Watts ∆T 30°C	Price (€)	Watts ΔT 50°C	Watts ΔT 30°C	Price (€)	Watts ∆T 50°C	Watts ΔT 30°C	Price (€)	Watts ΔT 50°C	Watts ΔT 30°C	Price (€)	Watts ΔT 50°C	Watts ΔT 30°C	Price (€)	Watts ΔT 50°C	Watts ΔT 30°C	Price (€)
AD_ROI#	36,0	410	214		494	263		579	313		665	357		752	408		839	460	
	48,0	534	279		644	342		754	408		866	465		979	531		1093	600	
	60,0	651	341		785	417		920	497		1057	567		1195	649		1334	732	
	72,0	762	399		919	489		1077	582		1237	664		1399	759		1562	857	
	84,0	866	453		1045	556		1225	662		1407	755		1591	864		1777	975	
	96,0	964	504		1163	618		1364	737		1567	841		1772	962		1979	1086	

## Corresponding RECESSED PART

Width		1:	20	14	44	16	58	1'	92	21	16	24	10
Code	Height (cm)		Price (€)										
INTRA_ADO#	36,0												
	48,0												
	60,0												
	72,0												
	84,0												
	96,0												

# REMOTE VALVE ASSEMBLY SPECIFIC FOR ADD\_ON (GVR\_AD)

The GVR\_AD includes the remote valve assembly and lockshield, customized for the ADD\_ON model, which can be installed at a max distance of 6 m from the radiator.

	8,5 cm	Code	Description	Price (€)
VALVE  Z  Z  Q  C  C  C  C  C  C  C  C  C  C  C  C	Interaxis (Pipe centre) 8	GVR_AD#19010	Remote Valve Assembly for ADD_ON RAL 9010 Glossy white	



PRODUCT AD F#01 9010 R12

AD\_F#01 Article code found in the prices table here below

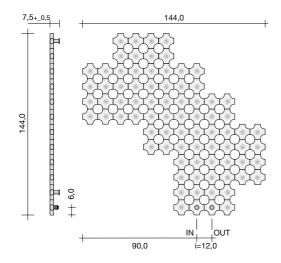
9010 RAL 9010 Glossy White colour code

R12 Connection code that defines the type of union for copper pipes or multi-layer pipes found herein at page 276

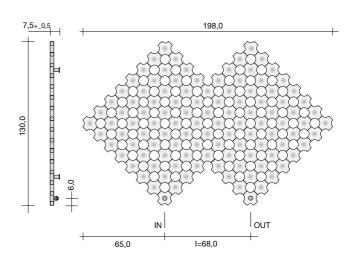
**ACCESSORIES** 

GVR\_AD#19010 Remote Valve Assembly for ADD\_ON RAL 9010 Glossy white

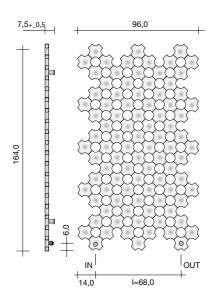
#### Model L1



#### Model L3



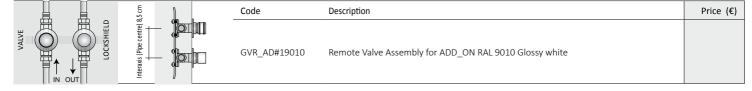
#### Model L4



Model	Code	Description	H (cm)	L (cm)	Watts ΔT 50°C Coloured version	Watts ΔT 30°C Coloured version	Price (€) RAL 9010 finish	Price (€) NELC finish
L1	AD_F#01	ADD_ON FREE SHAPE L1	144,0	144,0	969	515		
L3	AD_F#03	ADD_ON FREE SHAPE L3	130,0	198,0	1371	717		
L4	AD_F#04	ADD_ON FREE SHAPE <b>L4</b>	164,0	96,0	1120	605		

## REMOTE VALVE ASSEMBLY SPECIFIC FOR ADD\_ON (GVR\_AD)

The GVR\_AD includes the remote valve assembly and lockshield, customized for the ADD\_ON model, which can be installed at a max distance of 6 m from the radiator.





 $\label{lem:conditional} \textbf{ORDER EXAMPLE} \ \textbf{To correctly order this model follow the example specified below:}$ 

PRODUCT

AD\_FE#01 Article code composed of Model, Width (168) and Height (048)

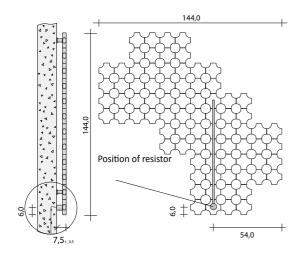
9010 RAL 9010 Glossy White colour code

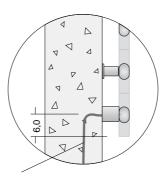
ACCESSORIES

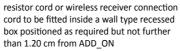
ZRF004 Kit with WALL type room thermostat (radio frequency)

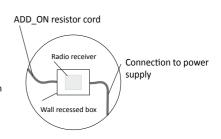
ZRF007 Kit with WALL type room thermostat (radio frequency) with weekly PROGRAMMING

### FREE SHAPE L1 Electric









Code	Description	Watts	Price (€) RAL 9010 finish	Price (€) NELC finish
AD_FE#01	ADD_ON FREE SHAPE L1 Electric	900		

## **ELECTRIC ADJUSTERS**

Electrical setting is via the use of the following thermostats that regulate the room temperature by interacting with up to max 5 radiators.

cod. ZRF007	cod, ZRF004	Code	Description	Price**(€)
COU. ZAI OU/	COG. 2R1 004	ZRF004*	Kit with WALL type room thermostat (radio frequency)	
TUBES +	TUDBES +	ZRF007*	Kit with WALL type room thermostat (radio frequency) with weekly PROGRAMMING	

<sup>\*\*</sup> The price of the two kits mentioned above includes the wall box radiofrequency receiver that strictly must be installed.

PRODUCT AD RE#168048 9010

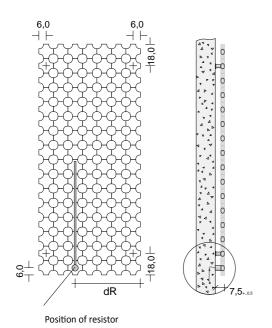
AD\_RE#168048 Article code composed of Model, Height (168) and Width (048)

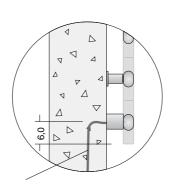
9010 RAL 9010 Glossy White colour code

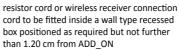
**ACCESSORIES** 

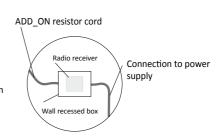
ZRF004 Kit with WALL type room thermostat (radio frequency)

ZRF007 Kit with WALL type room thermostat (radio frequency) with weekly PROGRAMMING









Height			120			144			168			192			216	
Code	Width (cm)	Electric resistor Watts	dR (cm)	Price (€)												
AD_RE#	36,0	300	18		300	18		600	18		600	18		600	18	
	48,0	600	18		600	18		600	18		900	18		900	18	
	60,0	600	30		600	30		900	30		1200	30		1200	30	
	72,0	600	30		900	30		1200	30		1200	30				
	84,0	900	42		900	42		1200	42							
	96,0	900	42		1200	42										

### **COLOURS**

The ADD\_ON model in all its versions is supplied with the colour Pure White (code 9010) and also in all the other colours found in the Tubes Colour Chart without any price variation. NO GRCR.

# **ELECTRIC ADJUSTERS**

Electrical setting is via the use of the following thermostats that regulate the room temperature by interacting with up to max 5 radiators.

cod. ZRF007	cod. ZRF004	Code	Description	Price**(€)
TUBES + TUBES	+ (1000)	ZRF004*	Kit with WALL type room thermostat (radio frequency)	
		ZRF007*	Kit with WALL type room thermostat (radio frequency) with weekly PROGRAMMING	

<sup>\*\*</sup> The price of the two kits mentioned above includes the wall box radiofrequency receiver that strictly must be installed.

PRODUCT AD ROE#168068

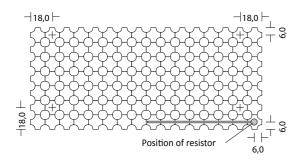
AD\_ROE#168048 Article code composed of Model, Width (168) and Height (048)

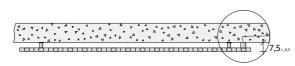
9010 RAL 9010 Glossy White colour code

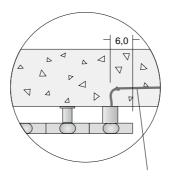
**ACCESSORIES** 

Kit with WALL type room thermostat (radio frequency) ZRF004

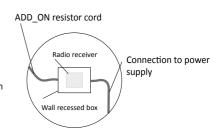
ZRF007 Kit with WALL type room thermostat (radio frequency) with weekly PROGRAMMING







resistor cord or wireless receiver connection cord to be fitted inside a wall type recessed box positioned as required but not further than 1.20 cm from ADD\_ON



Width			120			144			168	
Code	Height (cm)	Electric resistor Watts	dR (cm)	Price (€)	Electric resistor Watts	dR (cm)	Price (€)	Electric resistor Watts	dR (cm)	Price (€)
AD_ROE#	24,0	300	6		300	6		300	6	
	36,0	300	6		300	6		600	6	
	48,0	600	6		600	6		600	6	

## **ELECTRIC ADJUSTERS**

Electrical setting is via the use of the following thermostats that regulate the room temperature by interacting with up to max 5 radiators.

cod. ZRF007	cod, ZRF004	Code	Description	Price**(€)
TUBES +	+	ZRF004*	Kit with WALL type room thermostat (radio frequency)	
		ZRF007*	Kit with WALL type room thermostat (radio frequency) with weekly PROGRAMMING	

<sup>\*\*</sup> The price of the two kits mentioned above includes the wall box radiofrequency receiver that strictly must be installed.